

INDIGENOUS PARTNERS ACKNOWLEDGEMENT

We would like to say Gchi Miigwech to our Indigenous partners. GT1 appreciates the opportunity to work in their Traditional Territory and remains committed to the recognition and respect of those who have lived, travelled, and gathered on the lands since time immemorial. Green Technology Metals is committed to stewarding Indigenous heritage and remains committed to building, fostering, and encouraging a respectful relationship with Indigenous Peoples based upon principles of mutual trust, respect, reciprocity, and collaboration in the spirit of reconciliation.



CORPORATE SNAPSHOT - Oversold or Undervalued?

ASX CODE

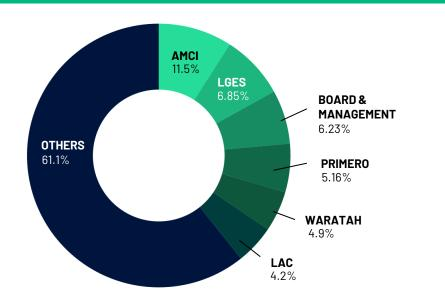
\$0.15 SHARE PRICE \$47.5M MARKET CAP \$31.05M \$16.53M CASH EV

\$0 DEBT 317.2M SHARES ON ISSUE

5.8M OPTIONS

28.5M PERFORMANCE RIGHTS

SHARE REGISTER



SHARE PRICE PERFORMANCE





BOARD OF DIRECTORS

Extensive experience and proven track record of rapidly advancing and delivering lithium projects globally



JOHN YOUNG Non-Executive Chairman

Highly experienced geologist

Co-founder and previous Executive Director of Pilbara Minerals Ltd a A\$11.8b lithium company



CAMERON HENRY

Executive Director

20 years' experience managing and operating public companies. Founding Managing Director of Primero Group, a global EPC company that specialises in the design, construction and operation of minerals processing facilities and specifically hard rock Lithium



PATRICK MURPHY Non-Executive Director

Managing Director at AMCI Group, an experienced investment firm with a portfolio of exploration and development interests



ROB LONGLEY

Non-Executive Director

Geologist with +30 years' experience in global resources across a range of commodities

Managing Director of Asra Minerals, previously CEO/MD of Ardiden and GM Geology at Sundance Resources



WHY LITHIUM?

We are still at the beginning

Global plug in electric car sales in 2023: 13.6M units ~ 16% market share = growth rate of 31% YoY (down from ~60% in 2022)

Record 1.2M EV's sold in US in 2023 - 7.6% market share

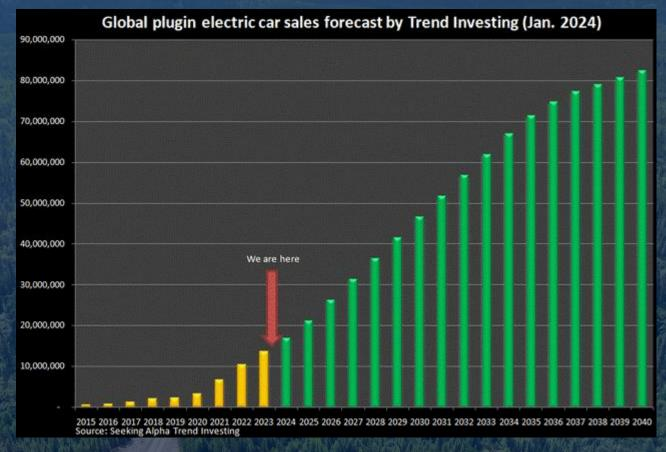
US - Foreign Entities of Concern (FEOC)

 US to ban Pentagon battery purchases from CATL, BYD and others from October 2027

UK - Zero Emission Mandate (ZEM)

- ZEV mandate demands 22% of electric car sales in 2024
- Mandate thresholds rise annually to 80% share in 2030 & 100% by 2035
- Failure to meet ZEV mandate can result in £15,000 fine per model below threshold

"We are still at the very early stage of the EV boom"



Trend Investing's global plugin electric car sales forecast to 2024 (green bars)



Ontario, Canada

Top-tier mining jurisdiction and emerging global leader for battery metals

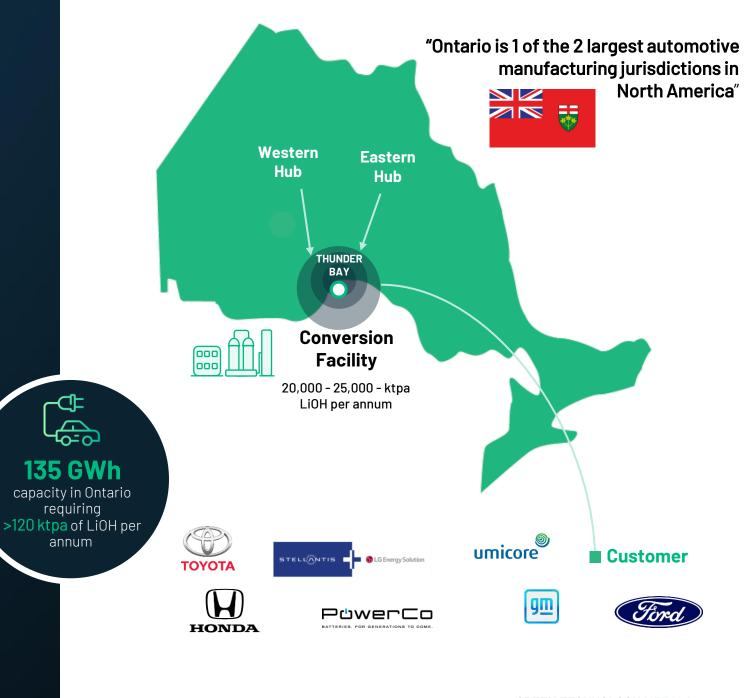
C\$25-billion Global automakers commitments to battery manufacturing and mining projects

C\$1.5-billion Strategic Innovation Fund dedicated to advancing projects and accelerating the approval and construction of new mines.

C\$3 billion funding available supporting critical infrastructure projects across the province through Ontario Infrastructure Bank

Only jurisdiction to have 6 major global automotive assemblers — Ford, General Motors, Honda, Stellantis, Honda and Toyota

Accessible infrastructure including power and road facilities in comparison to other Canadian jurisdictions





3 stage integrated strategy

to become the first Concentrates and Chemicals producer in the region

FIRST PRODUCER IN ONTARIO

- Seymour production from 2025/6
 - minimum 6 years production with opportunity to grow mine life

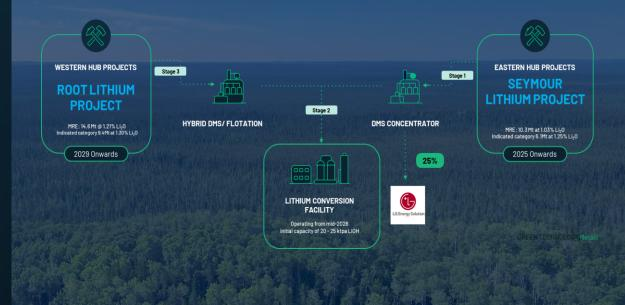
ESTABLISH CHEMICAL CONVERSION SUPPLY CHAIN

- Partner and develop conversion facility to receive concentrates and supply into the Ontario/Nth American market
- Partnering and funding complete with operators, OEM's and government funding

GROW AND CONSOLIDATE ADDITIONAL FEED SOURCES

- Bring Root project into production from 2028 minimum 10 years mine life currently – resource to grow substantially
- Opportunity to combine and consolidate additional feed sources

Development of a regional supply chain with multiple mine and process hubs feeding a central lithium conversion facility, made in Ontario



For full details of the Seymour Mineral Resource estimate, see GT1 ASX release dated 21 November 2023, Seymour Resource Confidence Increased Amended. For full details of the Root Mineral Resource estimate, see GT1 ASX release 18 October 2023,

2. The preliminary economic analysis has been prepared on the assumption the SC5.5% concentrate is sold and does not rely on theassumption of the development of the Lithium Conversion Facility

3.Significant resource and confidence level increase at Root, Global Resource Inventory now at 24.5Mt.

4. Potential lithium chemical conversion facility capacities presented are to be evaluated by the Company as part of its downstreamand integrated feasibility study work, which is targeted for completion in H1 CY24. The numbers are not projections of future production and investors are cautione not to rely on the potential plant capacities as being indicative of forecast production volumes.

5. All proposed production dates quoted are indicative



SUPPLY CHAIN ROCK TO EV-BATTERY





GT1 Organic Growth



Exploration

GT1 Resources



Resource

GT1 Inorganic Growth



Regional Resources **CONCENTRATE**

Spodumene **Process Plant**



Spodumene **Process Plant**



CONVERT

LITHIUM CONVERSION **FACILITY**



Convert raw spodumene Concentrate to LiOH

+ Strategic Partnership CAM

CATHODE ACTIVITY

MATERIAL FACILITY

000

000

BATTERY MANUFACTORING -

BATTERY



FACILITY

Constructs Li-ion batteries

CAR MANUFACTORING

CAR



Constructs Electric vehicles



Combines multiple chemical

feeds for Li-ion batteries















PEA HIGHLIGHTS

Stage 1 & 3 Mine and Concentrators

Highlights

- Combined mine and concentrator development delivers
 NPV \$1,189M CAD (USD\$894M)
- Low initial start-up capex well defined
- Staged development for second larger operation at Root
- Robust economics confirm the potential to become the first lithium concentrate and chemical producer in Ontario
- Optimisation/trade off studies currently underway to further reduce unknowns and firm costings for DFS



24.9MT 1.13% Total JORC Mineral Average Li₂O GRADE Resource Estimate Grade C\$309M 54% Average Annual EBITDA After-tax IRR (USD\$232M) 207,000 1.3 Years Tonnes per year Payback Period SC5.5 Spodumene Production C\$1.19 Billion C\$985

After-tax NPV (USD\$894M)

Average Per Tonne SC5.5 C1 Cost (USD\$741)

1. For full details refer to announcement "PEA delivers strong economics and mining lease granted", dated 7 December 2023.

^{2.}For full details of the Seymour Mineral Resource estimate, see GT1 ASX release dated 21 November 2023, Seymour Resource Confidence Increased - Amended. For full details of the Root Mineral Resource estimate, see GT1 ASX release 18 October 2023,

^{3.} The preliminary economic analysis has been prepared on the assumption the SC5.5% concentrate is sold and does not rely on the assumption of the development of the Lithium Conversion Facility

Eastern HubSeymour Lithium Project Strategy



OWNERSHIP	100% Owned
AREA	32,720 Hectares
RESOURCE (Current)	10.3Mt @ 1.03% Li ₂ 0 (with 6.1Mt @ 1.25% Indicated)
EXPLORATION TARGET	22 to 26 Mt @ 0.8 to 1.5% Li ₂ 0
DRILLING	74,667m
STAGE	Pre-Development
EXPECTED FIRST PRODUCTION	2025

- Mining Lease Granted for proposed construction area
- ✓ PEA completed
- ✓ Simple, DMS only design
 - Minimised footprint only~500ha
 - 2 open pits staged North and South Aubry
 - Dry stacked tailings
- ✓ Offtake executed with LG Energy Solutions for first 5 years of feed

2024

- Progress permitting and consultation
- PEA Optimisation and Definitive Feasibility Study
- Resource growth with drilling at Junior Lithium Project
- Further offtake/project level investment & financing
- Final Investment Decision
- Commence clearing and construction activities

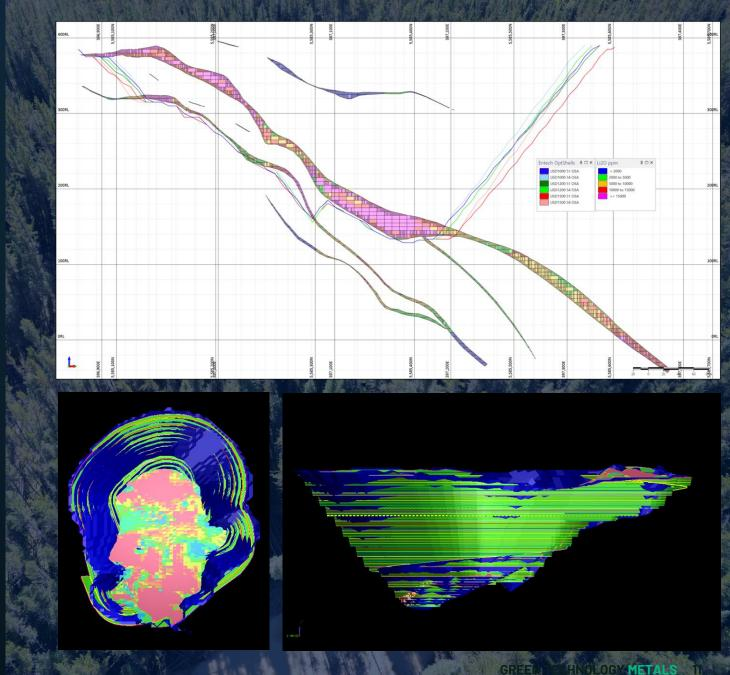


Definitive Feasibility **Study**

New modifying factors optimisation to enable DFS parameters to be set

Deliverables

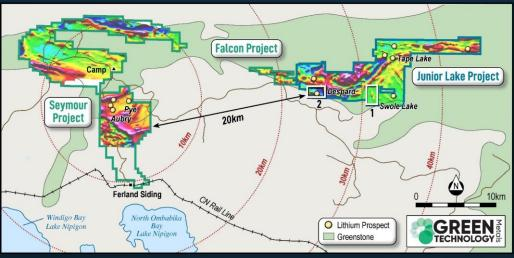
- Mineral Inventory Expansion
- Geotechnical Study
- Whittle Shell Selection
- Mining Cost Model Optimization
- Staged Cutback Pit Design
- Open Pit and Underground Cross-Over Study
- Infill Drilling and Resource Conversion
- **DFS Concentrator Testwork**
- Logistical Studies
- Water Storage and Run-Off Facility Optimization





Resource Growth

Drilling planned at Junior Lithium Project



Sample	Name	Е	N	Туре	Li ₂ 0 %
F713162	Despard	422507	5586337	Float	3.23
F713124	Despard	422504	5586341	Outcrop	2.56
F712692	Tape Ridge Peg	433191	5591393	Outcrop	2.97
F712769	Tape Ridge Peg	433193	5591392	Float	2.67
F712693	Tape Ridge Peg	433192	5591389	Outcrop	2.11

LCT spodumene-bearing pegmatites

measuring up to 40 meters in length and approximately 6 meters in width surface exposure

Significant lithia grade up to 3.23% Li₂0

returned from rock chip samples

Proven grade and multiple occurrences

with the potential to significantly add to GT1's eastern-hub resource base

Similar magnetic signatures to Root Bay

indicating the likelihood of stacked pegmatites or a potentially fertile intrusive system



Conversion Facility

Top-tier mining jurisdiction and emerging global leader for battery metals



Area	Capital(CAD)
LiOH Plant	607M
Site Infrastructure	27M
Tailings Disposal	0.4M
Lithium Hydroxide Indirects	168M
Owners Cost	38M
Sub-total	840M
Contingency (25%)	210M
Total inc Contingency	1,050M
Plant Pre-Production	13M
Total inc Pre-Production	1,064M

Step 1 - proposed circa 20-25 kt capacity

Step 2 - plant/site layout confirmed for additional train

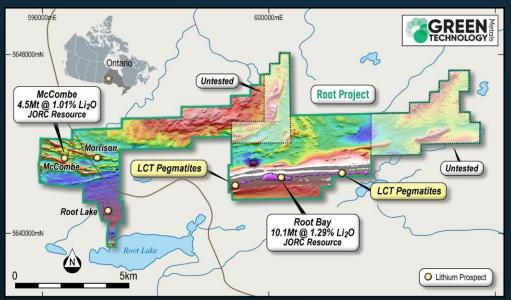
- Strategic Innovation Funding (SIF) applications lodged for assessment and supported by LGES
- ✓ Alkali-leach flowsheet: (Metso-Outotec process) Piedmont, Keliber
- ✓ Calcination test work: >97% conversion
- ✓ PEA Basis: 92% overall recovery

2024

- Complete partnering process
- Progress Preliminary Feasibility Study
- Progress Government Funding applications
- Confirm production and delivery strategy for future stages



Western Hub Root Lithium Project Strategy



OWNERSHIP	100% Owned	
AREA	23,095 Hectares	
RESOURCE (Current)	14.6Mt @ 1.21% Li ₂ 0	
EXPLORATION TARGET	20-24Mt @ 0.8 to 1.5% Li ₂ 0	
DRILLING	42,000m	
STAGE	Preliminary Economic Assessment	
EXPECTED FIRST PRODUCTION	2028/9	

Root Bay East

- ✓ Initial assays results received from the first 8 of a 46 drillhole exploration program at Root Bay confirms significant lithium mineralisation 1.3kms east of the Root Bay Deposit
- The thickest drill intercept to-date has been returned from Root Bay East: 23.3m @ 1.16% Li20 from 197.0m (hole RBE-23-007)
- Targeting along strike repetitions of the Root Bay resource which hosts 10.1 Mt @ 1.29% Li20 (comprised of 9.4Mt @ 1.30% Li20 indicated mineral resource and 0.7Mt at 1.14% Li20 inferred mineral resource).

Root Bay Deep Potential

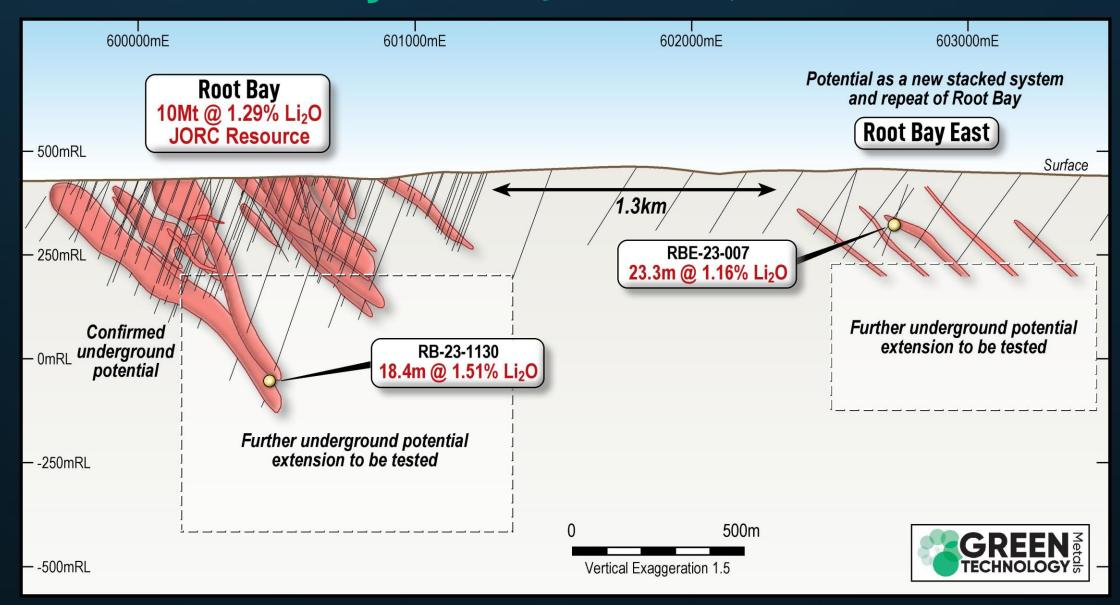
✓ The first two down dip extension holes targeting open pit and underground resource growth at the Root Bay deposit have successfully demonstrated that thick, high-grade pegmatites exist to at least 950m downdip from current drill depth extents

2024

- Continue drill testing Root Bay East
- Further field exploration across the Root tenement area



Root Lithium Project - Significant upside to be tested





INDICATIVE TIMELINE TO PRODUCTION

Stage 1: Eastern Hub

Integrated PEA Release
Permitting and Approvals
Feasibility Study - Seymour
FID and Financing
Construction
Spodumene Concentrate Production

Stage 2: Lithium Hyrdroxide Production

Due Diligence and Permitting Feasibility Studies - LiOH Partnering and Finance Construction Commissioning & Production

Stage 3: Western Hub

Resource Drilling
Feasibility Studies - Root
Permitting & Approvals
Construction
Production





WHAT IS NEXT?

Capital light work streams invoked – given current market conditions

Seymour (Eastern Hub)

- Optimise PEA modifying factors focus on cost rather than NPV
- Continue permitting activities
- Definitive Feasibility Study delivery in 2nd half 2024 & FID
- Continue financing structuring with potential strategic partners
- Junior maiden drilling program 2nd half 2024

Conversion

- Finalise partnering process for conversion facility
- Commence PFS

Root (Western Hub)

- Submit project definition for Root
- Recommence drilling at Root further definition drilling & resource expansion – 2nd half 2024





Contacts **Chief Executive Officer Luke Cox** L1, 338 Barker Rd, Subiaco Perth, Western Australia 6008 Email: info@greentm.com.au **Investor Relations and Media Jacinta Martino** Email: ir@greentm.com.au **Share registry Automic Group** Email: hello@automic.com.au ASX GT1



APPENDIX | MINERAL RESOURCE ESTIMATE

Project	Tonnes (Mt)	Li ₂ 0 (%)	
Root Project			
Root Bay			
Indicated	9.4	1.30	
Inferred	0.7	1.14	
McCombe			
Inferred	4.5	1.01	
Total	14.6	1.21	
Seymour Project			
North Aubry			
Indicated	6.1	1.25	
Inferred	2.1	0.8	
South Aubry			
Inferred	2.0	0.6	
Total	10.3	1.03	
Combined Total	24.9	1.13	



¹ For full details of the Seymour Mineral Resource estimate, see GT1 ASX release dated 21 November 2023, Seymour Resource Confidence Increased - Amended. For full details of the Root Mineral Resource estimate, see GT1 ASX release 18 October 2023, Significant resource and confidence level increase at Root, Global Resource Inventory now at 24.5Mt. The Company confirms that it is not aware of any new information or data that materially affects the information in that release and that the material assumptions and technical parameters underpinning this estimate continue to apply and have not materially changed.

APPENDIX | DISCLAIMER

Important information: Green Technology Metals Limited (ASX GT1) ACN 648 657 649 (the "Company") is the issuer of this presentation.

Not a disclosure document: This presentation is not a disclosure document for the purposes of Chapter 6D of the Corporations Act 2001 (Cth) ("Corporations Act") and does not purport to include the information required of such a disclosure document. It has not been lodged with or approved by any regulatory authority, such as the Australian Securities and Investments Commission ("ASIC") or the Australian Securities Exchange ("ASX").

Forward-looking statements: This presentation contains forward-looking statements. Those forward-looking statements reflect views held only as at the date of this presentation. Any such statement is subject to inherent risks and uncertainties. Actual events or results may differ materially from the events or results expressed or implied in any forward-looking statement, and such deviations are both normal and to be expected, investors must make their own assessment about the likelihood of a matter, about which a forward looking statement is made, occurring. The Company makes no representation about the likelihood of a matter, about which a forward-looking statement is made, occurring. The Company and its directors, employees, agents, advisers and consultants: give no representation or warranty to a recipient of this presentation as to the accuracy or completeness of the statements contained in this presentation or in relation to any other matter; and to the fullest extent permitted by law, disclaim responsibility for and have no liability to a recipient of this presentation for any error or omission in or for any statement in this presentation.

Reliance on presentation: A recipient of this presentation must make their own assessment of the matters contained herein and rely on their own investigations and judgment in making an investment in the Company. This presentation does not purport to contain all of the information a recipient of this presentation requires to make an informed decision whether to invest in the Company. Specifically, this presentation does not purport to contain all the information that investors and their professional advisers would reasonably require to make an informed assessment of the Company's assets and liabilities, financial position and performance, profits, losses and prospects. To the maximum extent permitted by law, the Company, its related bodies corporate (as that term is defined in the Corporations Act 2001 (Commonwealth of Australia)) and the officers, directors, employees, advisers and agents of those entities do not accept any responsibility or liability including, without limitation, any liability arising from fault or negligence on the part of any person, for any loss arising from the use of this presentation or its contents or otherwise arising in connection with it. The Company does not undertake to provide any additional or updated information whether as a result of new information, future events or results or otherwise.

Not a recommendation or financial advice: The information in this presentation is not a recommendation to acquire securities in the Company and does not constitute financial advice. Any person who intends to subscribe for securities must conduct their own investigations, assessment and analysis of the Company and its operations and prospects and must base their investment decision solely on those investigations and that assessment and analysis. Prospective investors should consult their own legal, accounting and financial advisers about an investment in the Company.

No other material authorised: The Company has not authorised any person to give any information or make any representation in connection with any proposed offer of securities.

No New Information: Except where explicitly stated, this announcement contains references to prior exploration results, all of which have been cross-referenced to previous market announcements made by the Company. The Company confirms that it is not aware of any new information or data that materially affects the information included in the relevant market announcements.

The information in this report relating to the Mineral Resource estimate for the Seymour Project is extracted from the Company's ASX announcement dated 17 and 21 November 2023. GT1 confirms that it is not aware of any new information or data that materially affects the information included in the original announcement and that all material assumptions and technical parameters underpinning the Mineral Resource estimate continue to apply.

The information in this report relating to the Mineral Resource estimate for the Root Project is extracted from the Company's ASX announcements dated 17 October 2023. GT1 confirms that it is not aware of any new information or data that materially affects the information included in the original announcement and that all material assumptions and technical parameters underpinning the GREEN TECHNOLOGY METALS 20 Mineral Resource estimate continue to apply.



APPENDIX | COMPETENT PERSONS STATEMENT

The information in this Presentation that relates to the Exploration Results is based on activities carried out by Mr Luke Cox. Mr Cox has sufficient experience which is relevant to the style of mineralisation and type of deposit under consideration and the activity they are undertaking to qualify as Competent Persons as defined in the 2012 Edition of the Australasian Code for Reporting of Exploration Results, Mineral Resources and Ore Reserves (JORC Code 2012). Mr Cox consents to the inclusion in this Presentation of the matters based on the information in the form and context in which it appears in this Presentation. Mr Cox is the Chief Executive Officer of the Company and holds securities in the Company. The Company confirms there have been no material changes to exploration results since first reported in accordance with Listing Rule 5.7.

Confirmation Statement - Preliminary Economic Assessment

The production targets and forecast financial information disclosed in this Announcement is extracted from the Company's ASX announcement entitled "Preliminary Economic Assessment delivers strong economics & mining lease granted for Seymour", dated 7 December 2023. The Company confirms all material assumptions underpinning the production targets and forecast financial information derived from the production targets in the initial announcement continue to apply and have not materially changed



APPENDIX | EXPLORATION TARGETS COMPETENT PERSONS STATEMENT

The information in this Presentation that relates to the Exploration Target at Seymour is based on activities carried out by Mr Luke Cox. Mr Cox has sufficient experience which is relevant to the style of mineralisation and type of deposit under consideration and the activity they are undertaking to qualify as Competent Persons as defined in the 2012 Edition of the Australasian Code for Reporting of Exploration Results, Mineral Resources and Ore Reserves (JORC Code 2012). Mr Cox consents to the inclusion in this Presentation of the matters based on the information in the form and context in which it appears in this Presentation. Mr Cox is the Chief Executive Officer of the Company and holds securities in the Company.

The information in this Presentation that relates to the Exploration Target at Root is based on activities carried out by Mr Luke Cox. Mr Cox has sufficient experience which is relevant to the style of mineralisation and type of deposit under consideration and the activity they are undertaking to qualify as Competent Persons as defined in the 2012 Edition of the Australasian Code for Reporting of Exploration Results, Mineral Resources and Ore Reserves (JORC Code 2012). Mr Cox consents to the inclusion in this Presentation of the matters based on the information in the form and context in which it appears in this Presentation. Mr Cox is the Chief Executive Officer of the Company and holds securities in the Company.

Qualifying Statement for the Exploration Targets

The potential quantity and grade is conceptual in nature, there has been insufficient exploration to estimate a Mineral Resource and it is uncertain if further exploration will result in the estimation of a Mineral Resource

Geological Setting

All the Claims (Seymour, Root Junior & Wisa) host lithium bearing pegmatites which sit within the fractioned lithium zone close to their magmatic source

Strike

Drilling, surface sampling, aerial ortho-mosaics and topographic mapping (LiDAR) have been used to determine the approximate strike length of the pegmatites

Depth

Drilling at Seymour and Root have confirmed the pegmatites can exceed 250m in depth, thus a depth of 500m has been applied

Thickness

Implicit Modelling has been utilised to determine the thickness of the pegmatites and then extrapolated along strike and down dip using the parameters mentioned above

Tonnage

Specific gravity of 2.78 has been applied to the implicit model volumes to determine the tonnage

Grade

The Seymour and Root JORC Resource hosted Inferred grades ranging from 0.8 to 1.5% Li₂0, this has been used for the Exploration Targets

Exploration Activities

Exploration targets are planned to be tested by field mapping and drilling over the next 36 months

